# **To Predict > To Design > To Perform**

# **RackSafe** – Universal Remote Racking System Team 17 - Rebecca Fitzgerald, Jared Robert, Frank Sevin, Lane Rispone, Eugene Stewart, Aaron Wascom

# **PROBLEM: ARC FLASH**


- NFPA 70E governs safety practices when working around potential electrical hazards
- Most commonly caused by electrical fault
- Produces some of the highest temperatures known to occur on Earth, reaching 35,000 °F.
- 5 to 10 arc flashes occur each day in the US.
- Occurs most frequently during the operation of high voltage industrial circuit breakers

#### Tripping and Closing

- The actions of disabling and enabling power flow through the breaker, respectively.
- Achieved through pushing a button on the breaker face.



- The process of physically installing or removing circuit breakers from their housings.
- Accomplished by turning a rotary screw a specific number of times based on breaker model.







# **CURRENT SOLUTIONS**

#### inoLECT inoRAC 2

Pros:

- Remote tripping and racking
- Adaptable to work on most breakers Remote interface with procedure
- walk-through.

Cons:

- Heavy 250 lbs total weight
- Large 42" x 26" x 62"
- Instability when operating on highest row of breakers.
- Size limits breaker accessibility.
- Weight inhibits device mobility.




#### **Sponsors**: Jerry Potts, Georgia Pacific

**Georgia**-Pacific









- Racking Module Weight = 13 lbs
- Tripping Module Weight = 5 lbs
- Total Transport Weight = 44 lbs

#### Compact

- Transport Size =  $25" \times 20" \times 12"$
- Influenced by feedback from field electricians who would likely use the device.

#### Portable

- Handles on each side of Racksafe Case.
- Wheels and collapsible handle for effortless transport by single electrician.

## Adjustable

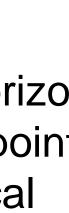
- 3 dimensional adjustability.
- Telescoping arm for adjusting horizontal length from magnetic mounting point.
- Support strap for adjusting vertical distance from magnetic mounting point.

#### Safety

- Capable of remote operation through touchscreen interface from up to 150 ft away.
- Safety prompts ensure that the operator is beyond the arc flash radius for the specific breaker being operated.







# 

### College of Engineering Department of Mechanical & Industrial Engineering

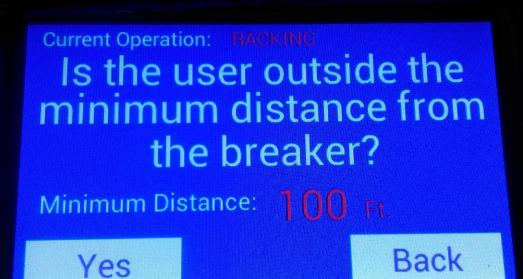
# RackSafe CAPABILITIES

#### Unmanned Racking









#### **Racking Configuration**

- sponsor.
- Racking attempts: 25
- Successful rack attempts: 25

#### Tripping Configuration

- supplied by sponsor.
- Tripping attempts: 25
- Successful trip attempts: 23
- trip.

Category	Major Components	Cost
ELECTRICAL SYSTEMS	Power Supply	\$777.04
STSTEIVIS	Control Circuit	
RACKING	Raw Materials	\$1,457.85
CONFIGURATION	DC Gear Motor	
TRIPPING	Raw Materials	\$123.25
CONFIGURATION	Tubular Solenoid	
	TOTAL	\$2,719.09



#### Feature

**Remotely Operated** Push Button Tripping Racking Operation **Procedure Walkthrough** Transport Weight Transport Dimensions  $(L \times W \times H)$ Max Operating Height Max Operating Distance Cost

# TESTING

Pass/Fail racking test on Westinghouse breaker supplied by

Pass/Fail trip and close test on Westinghouse breaker

 Failure occurred when the solenoid was positioned too close to the trip/rack buttons. Piston requires some momentum to

# <u>COST</u>

# **COMPETITIVE COMPARISON**

	INOLECT InoRac2	RackSafe
	Yes	Yes
	Yes	Yes
	Yes	Yes
า	Yes	Yes
	250 lbs.	44 lbs
	42" x 26" x 62"	25" x 20" x 12"
	84"	None
e	75'	150'
	\$25,000 - \$50,000	\$3,000

#### Advisers: Warren Hull