To Predict > To Design > To Perform

ME, ECE, BE Capstone Design Programs

Engine Dynamometer Charles Arceneaux, Joseph Hollier, Philip Kempainen, Joseph Kenney, Wariya Pala

Objectives

The team's goal is to reengineer the current engine dynamometer test bench to accommodate a wide range of engines and produce repeatable results for use by the LSU SAE Student clubs.

Customer Requirements

The dynamometer's primary customers are the SAE Student clubs, specifically FormulaSAE, who is the project sponsor. Their requirements include:

- Structurally sound test bench
- Accommodates wide range of engines
- Accommodate for driveline gearing
- Reasonable engine swap time
- Safe to operate and is base isolated
- Reliable
- Ease of use
- Remains within budget

Engineering Specifications

- Accommodate for 10 HP Briggs&Stratton –750 cc 4-cylinder
- Produce repeatable results: 10% standard deviation at max power
- Mitigate Vibration
- Provide Tuning Plan
- Meets LSU ME Department Fire Safety Standard Code
- Remain within FSAE's \$1000 budget

Sponsors: FormulaSAE, Daryl Kempainen


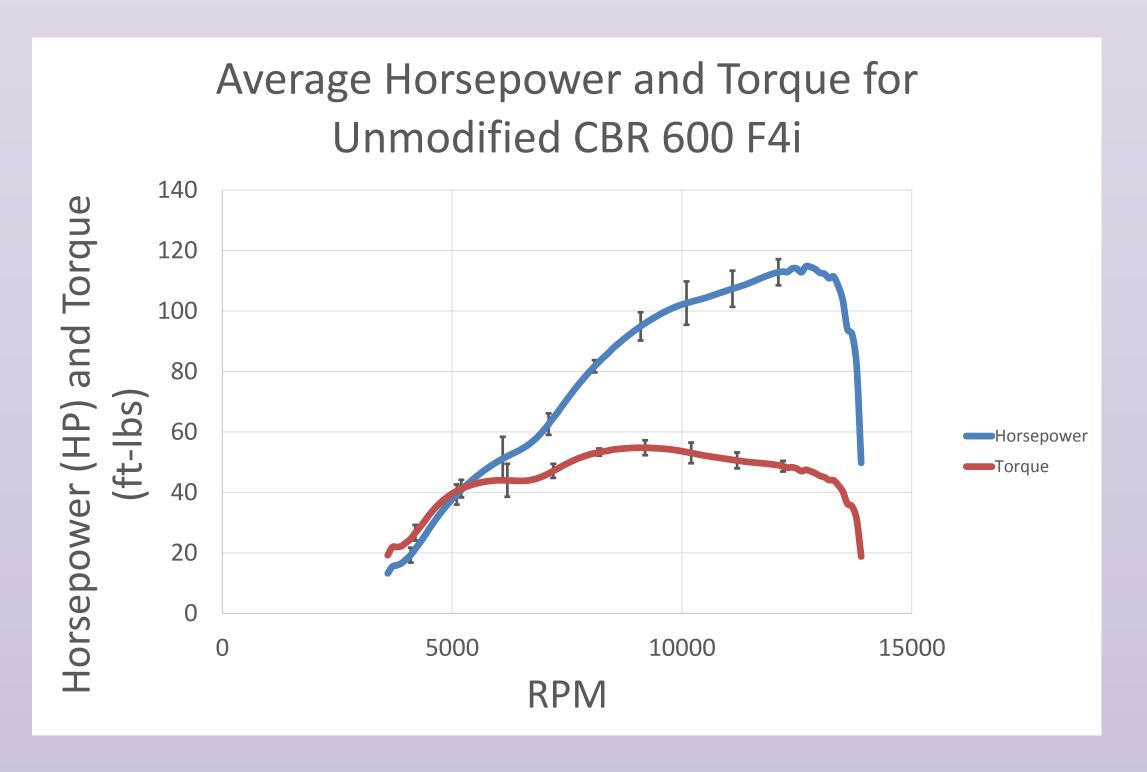


Figure 1: Completely assembled engine dynamometer with unmodified Honda CBR600F4i engine setup



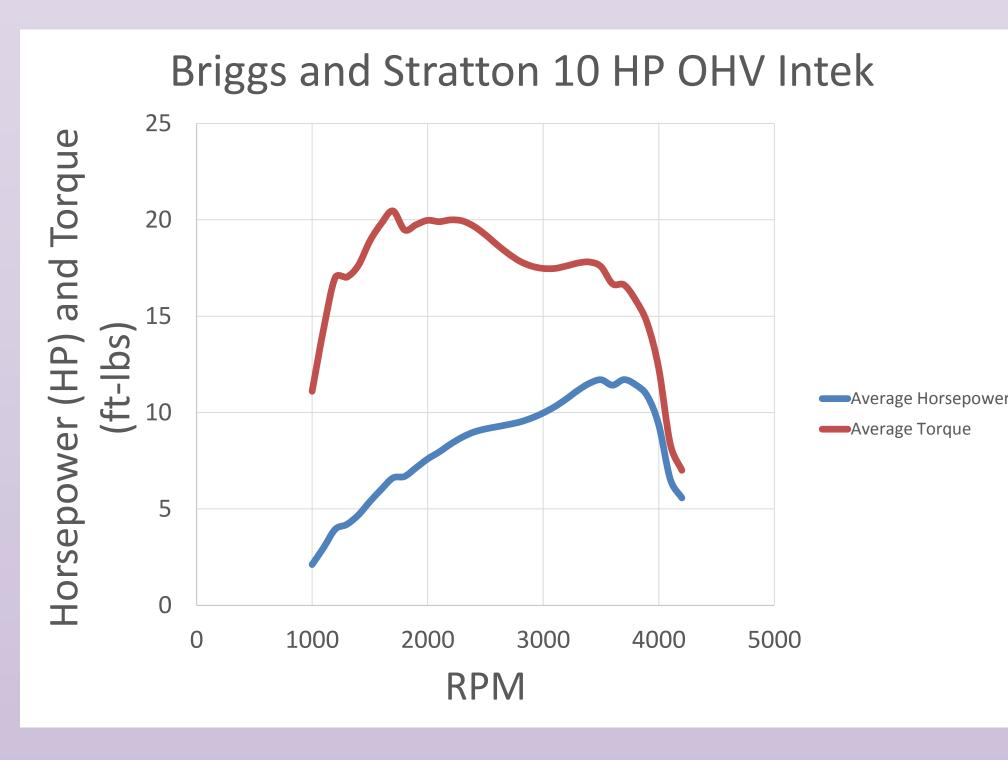
- Standard deviation at max power: 1.7%
- Max power = 114 HP at 12700 rpm
- Max torque = 54.77 ft-lbs at 9100 rpm
- Max STD DEV = 5.5% at 6800 rpm



College of Engineering Department of Mechanical & Industrial Engineering

Design

- Fully equipped test bench with radiator, pump, battery underneath; drivetrain, engine mount, and water brake upon. 5" lockable casters provide easy movement from testing to storage
- 2. Isolated controls cart with manual throttle control and fire extinguisher upon lockable casters for ease of maneuvering
- Mobile water drum for water brake



- Proof of concept: this test shows the modularity of the newly engineered engine dynamometer
- Max power = 11.7 HP at 3700 rpm

Conclusion

Advisers: Ingmar Schoegl, Luke Dodge



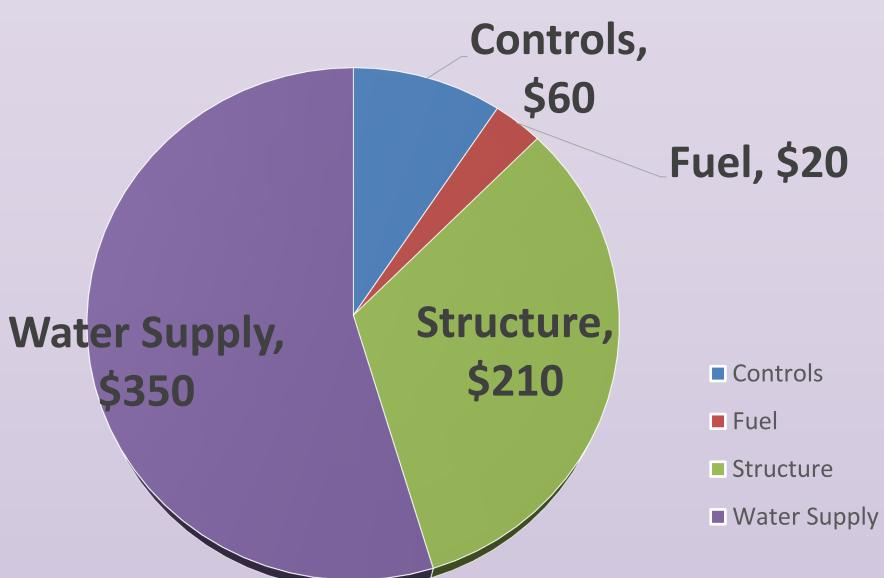
Testing & Validation

Tests to ensure that the dynamometer operates as expected begins with: • Test safety features (emergency shut off, Rev-Limiter, etc.) Ensure table stiffness Compare unmodified CBR 600 F4i engine manufacturer's expectation Test unmodified CBR 600 F4i engine for repeatability: conduct 10 pulls at a time and calculate the standard

deviation at max power

Repeatability is achieved if the standard deviation at any given point is less than 10%

Timeline/Budget



Team Dynomite was able to produce a safe, functional, and modular engine which dynamometer produces repeatable results to within a 5.5% standard deviation.